Impacts of the Decline in the Global Price of Oil on the Canadian Economy

Presentation to the House of Commons Standing Committee on Finance.

March 10, 2015





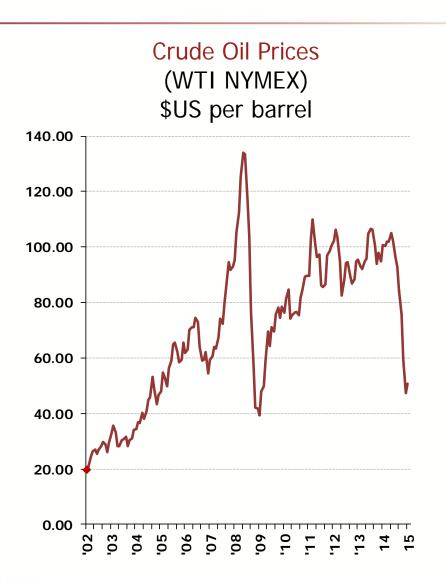
CANADIAN ASSOCIATION
OF PETROLEUM PRODUCERS

The Oil and Natural Gas Industry A Key Driving Force in the Canadian Economy

- Industry investment in 2013 was \$74 billion
 - Largest single private sector investor in Canada
- Payments to governments average about \$18 billion per year
- Oil and gas accounts for
 - 12% of value on Toronto Stock Exchange; down from 20% six months ago
- Oil and natural gas account for more than 20% of Canada's merchandise exports
- Industry employed more than 550,000 in Canada (direct & indirect) last year
- Approximately 2,400 Canadian companies outside Alberta provide goods and service to the oil sands sector



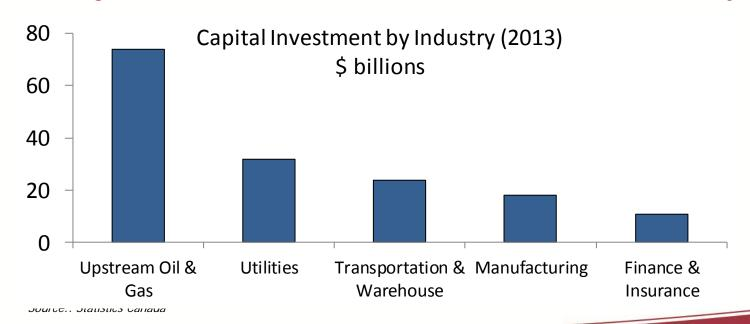
Crude Oil and Natural Gas prices



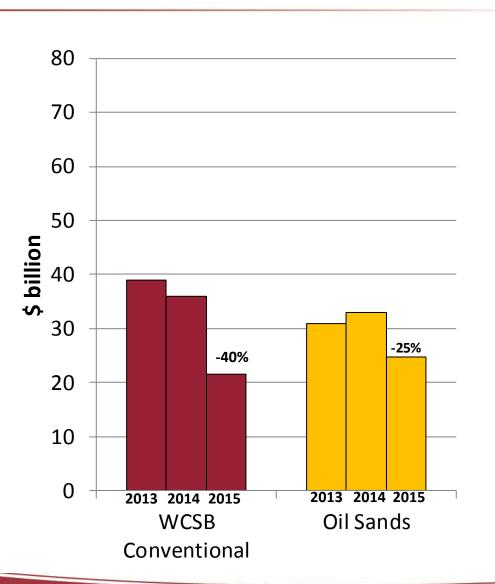


Impact of declining commodity prices in 2015

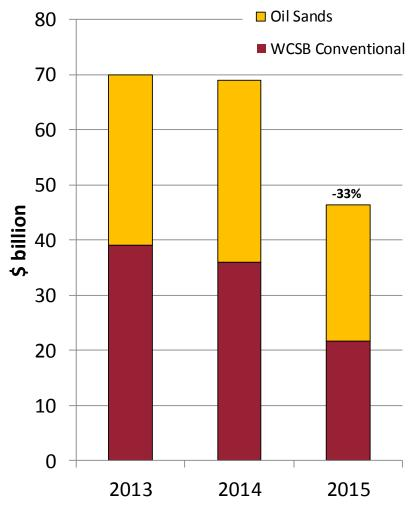
- Industry revenues down one third
 - from \$150 billion in 2014 to \$100 billion in 2015
- Western Canadian Sedimentary Basin (WCSB) capital investment down 33% (\$23 billion)
 - from \$69 billion in 2014 to \$46 billion in 2015:
- Well drilling down 30% (3,150 wells) from 2014
- Oil and gas share of TSX down from 20% in 2014 to 12% in January 2015



Capital Investment in Canada

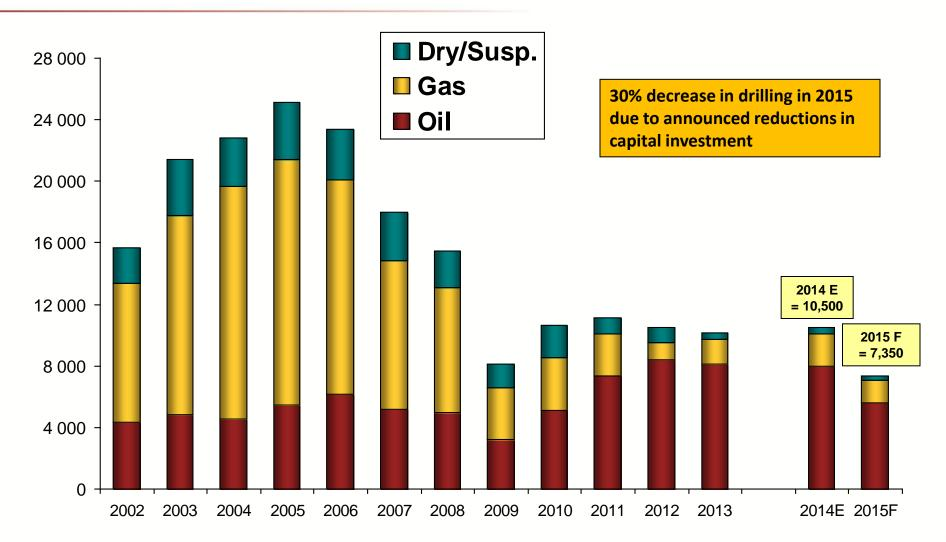


Combined Capital Investment





Total Wells Drilled in Western Canada



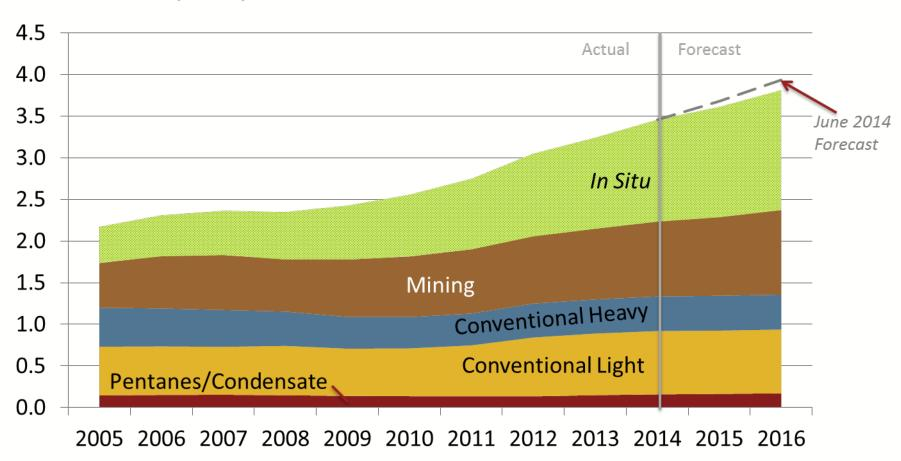
Source - CAPP. Based on Rig Release

E=estimate; F=forecast



Canadian Oil Sands & Conventional Production

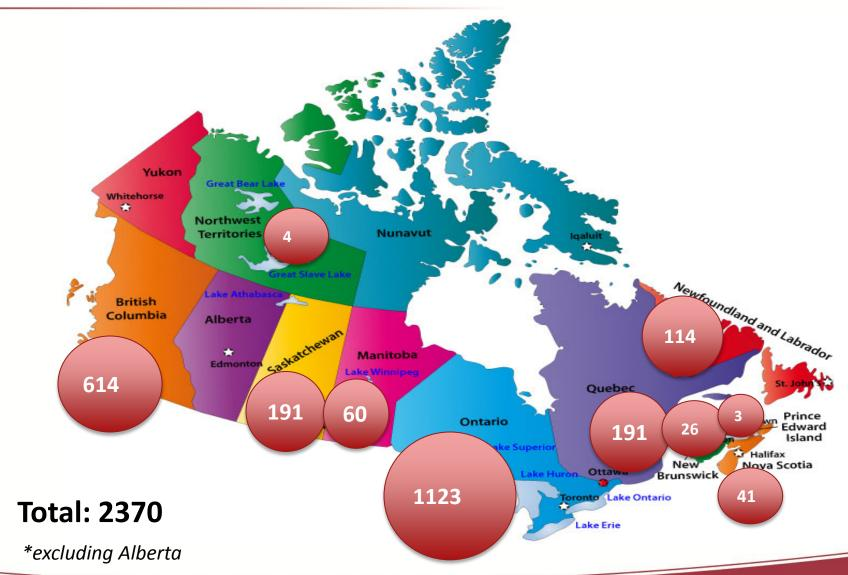
Million barrels per day



Canadian & US Crude Oil Pipeline Proposals



2012-2013 Regional Oil Sands Supply Chain Information - Canada



Thank You